The Dynamics of Deforming Manifold: A Mathematical Model

Xiaodong Zhuang Electronic Information College Qingdao University Qingdao, 266071 China Nikos Mastorakis Industrial Engineering Department Technical University of Sofia Sofia, 1000 Bulgaria

Received: June 21, 2021. Revised: May 26, 2022. Accepted: June 21, 2022. Published: July 15, 2022.

Abstract—In order to meet the requirements of practical applications, a model of deforming manifold in the embedded space is proposed. The deforming vector and deforming field are presented to precisely describe the deforming process, which have clear physical meanings. The proposed model is a modification of the general differential dynamic model, with constraints of spatial and temporal continuity on the deforming field. The deformation integral and derivative are presented as compact expressions of manifold deforming process. Moreover, a specific autonomous deforming field with flattening effect is defined, which provides a novel geometric viewpoint on data dimension reduction. The effectiveness of this autonomous deforming field is proved by numerical computation simulations, which indicate the promising potential of the proposed model in practical dimension reduction tasks.

Keywords—deforming field, deformation integral, dimension reduction, manifold deformation

I. INTRODUCTION

Manifold is a fundamental concept in modern mathematics. It plays an important role in modern researches in science and technology [1-20]. Especially, in the field of data science and artificial intelligence, manifold-based methods have been extensively studied [21-31]. There have been many researches on the mathematical description and topology property of manifold [32,33]. In mathematics, research mainly concentrates on static manifold. For deformed manifold, topological invariants provides global description under some topology-preserving deformation restrictions [33-35].

On the other hand, in practical applications, there are many cases of time-varying manifold with deforming shapes, such as a part of undulating sea surface, the time-varying twisted space caused by the gravity of a moving nearby celestial body, or the manifold of a continuous speech signal in the signal space. The study on such non-static manifold needs a quantitative and meticulous mathematical description of the manifold deforming process.

In this paper, the idea of deferential dynamics is introduced into the quantitative description of manifold deforming process. The deforming field on the manifold is proposed in the embedded space, which derives integral and deferential descriptions of the deforming process. A specific autonomous deforming field is also proposed to flatten the curved manifold in the embedded space, which has potential application in

dimension reduction in data analysis. Simulation experiments prove the effectiveness of the proposed deforming field. The proposed model gives new insights into the geometric aspects of data dimension reduction.

II. THE DEFORMING FIELD ON MANIFOLD AND THE DEFORMATION INTEGRAL

In mathematics, the theory of deferential dynamics accurately describes the evolution of a system over time [36,37]. The trajectory of a point in the phase space can be determined by a group of deferential equations. The deforming process of a manifold can be regarded as the deformation of the corresponding geometry in the embedded space. In the embedded space, only the points on the manifold are involved in the deformation process. However, in differential dynamics, all the points in the phase space are involved in the "stream" determined by the solutions of the deferential equations. Moreover, there are infinite points on a smooth manifold, and its deformation involves all its points moving synchronously. This is different from the general deferential dynamic system, where each point independently forms its own trajectory in the phase space. Therefore, it is necessary to define specific mathematical descriptions for manifold deformation process, i.e. the dynamics of deforming manifold.

There are two different forms of describing the manifold mathematically: the intrinsic form and extrinsic form [38,39]. The intrinsic form does not rely on the specific coordinate system of the embedded space, and the corresponding non-Euclidean geometry plays a fundamental role in the description of time-space in modern physics. On the other hand, data vectors in modern data science have a natural form of extrinsic representation, which are the coordinates of data manifold points in the embedded space. Therefore, it is natural to represent the data manifold deformation by the corresponding deforming geometry in the embedded space. In this paper, the extrinsic definition of manifold deforming dynamics is proposed.

In practical data mining and machine learning tasks, the data manifold is usually represented by a finite data set, which consists of discrete samples from the data manifold. Therefore, the dynamics of deforming manifold is defined for bounded manifold with borders (one simple example is a pack of sea surface undulating randomly). Let M denote the deforming manifold. p is a point on M. In the deforming process, the moving of p is expressed by the change of its coordinates in the

146

embedded space. The embedding of manifold M into R^n is homeomorphism. If M is bounded with borders, it corresponds to a bounded geometry M in R^n . Suppose M continuously deforms in the time interval [0, T]. The corresponding geometry also deforms synchronously in R^n .

In the deforming process, M changes its shape in \mathbb{R}^n , and each point p on M also changes its position in \mathbb{R}^n simultaneously. It should be noted that p is a geometric element on M, while its position (coordinates in \mathbb{R}^n) is a time-variant function $z_p(t)$. In the model proposed, for each point p on M, there is a vector-valued function $\vec{v}(p,t)$. At any time t_0 , all these vectors constitute a vector field $D_M(t_0)$ on M. If $\vec{v}(p,t)$ and $D_M(t_0)$ satisfy:

- 1. For any point p_0 on M, $\vec{v}(p_0, t)$ is a continuous vector function of time t (the constraint of temporal continuity).
- 2. For any time t_0 , $D_M(t_0)$ is continuous on M (the constraint of spatial continuity on M).

Then $D_M(t)$ is defined as a continuous deforming field, which is a time-varying vector field on M. And $\vec{v}(p,t)$ is defined as the deforming vector. $D_M(t)$ can be regarded as a specific vector bundle defined on M, where there is a one-dimensional vector space with $\vec{v}(p,t)$ as the base vector on each point p. In the proposed model, a deforming field $D_M(t)$ can determine the trajectory of each point p in a deforming process:

$$\frac{d\vec{z}_p}{dt} = \vec{v}(p, t) \tag{1}$$

where z_p denotes the coordinates of p in R^n . $\vec{v}(p,t)$ is the value of $D_M(t)$ on point p. $\vec{v}(p,t)$ can be physically explained as the velocity vector of p in the deforming process. Although Equation (1) has the general form of differential equations of the first order standard type, $\vec{v}(p,t)$ has the constraints of temporal and spatial continuity, which are necessary in a continuous deforming process. And the constraint of spatial continuity on M is the key difference between the proposed model and the general differential dynamic systems.

For any point p on M, the solution to Equation (1) gives the trajectory of p in R^n in the deforming process. Moreover, at time t_0 , all the points form a geometry representing the current "shape" of the manifold. Solving Equation (1) for all the points on M is defined as the "deformation integral", which is expressed in a compact form:

$$M(t) = \int_{0}^{t} D_{M}(\tau) \cdot d\tau$$
 (2)

where $D_M(t)$ is the deforming field, and M(t) is the manifold geometry in embedded space at time t. Equation (2) is a compact representation of the deforming process under the deforming field $D_M(t)$. Equation (1) is from the viewpoint of a single point on the manifold, while Equation (2) is from the viewpoint of the whole manifold. Because the deformation of the whole manifold is eventually composed of all the points' movement, Equation (1) explains the actual meaning of Equation (2). Because the derivation and integral are inverse operation, Equation (2) can be written in another form:

$$D_M(t) = \frac{dM(t)}{dt} \tag{3}$$

which is defined as the deformation derivative.

III. AUTONOMOUS DEFORMATION AND TOPOLOGY-PRESERVING DEFORMATION

A. The Autonomous Deformation

In analogy with the autonomous system in de ferential dynamic system, the autonomous deformation is defined here. In a deforming field $D_M(t)$, if the deforming vector $\vec{v}(p,t)$ at point p on M is only determined by the current "shape" of M and the relative position of p on M, the deforming process is defined as the autonomous deformation. From a global viewpoint, the deforming field at time t is only determined by the manifold shape at that time:

$$D_M(t) = F(M(t)) \tag{4}$$

Equation (4) is from the viewpoint of the whole manifold. F is a mapping (or functional) that represents the determination of $D_M(t)$ by M(t). Substitute (4) into (2), the integral form of autonomous deformation is obtained as:

$$M(t) = \int_{0}^{t} F(M(\tau)) \cdot d\tau$$
 (5)

Similarly, substitute Equation (4) into (3), the differential form of autonomous deformation is obtained:

$$\frac{dM(t)}{dt} = F(M(t)) \tag{6}$$

Equation (6) implies that, how the manifold will deform at time t (i.e. the deforming field $D_M(t)$) only depends on the manifold shape at time t. Equation (5) implies that, if F is given, the autonomous deformation is only determined by the initial status of M (i.e. the manifold initial shape). This is the unique property of autonomous deformation, i.e. the self-evolution of the manifold without external affection. In spite of the extrinsic definition of the autonomous deforming field, it is a ctually intrinsic given the mapping F, just like the intrinsic curvature of a surface with an extrinsic form of definition.

B. The Topology-Preserving Deformation

Among all the possible deforming process of a manifold, the most practically important ones are those keeping the manifold's topological structure unchanged. This kind of deforming is defined as the topology-preserving deformation. If M keeps its topology structure throughout the deforming process, two different points p_1 and p_2 on M will not move to one position in R^n at the same time (i.e. different points will not adhere to each other). And fragmentation will not happen in a continuous region on M.

Neighborhood is the basis of topological structure [34,35,40]. In the proposed model, a convenient way of neighborhood definition for points on the manifold is proposed here. The following definition is for the bounded smooth manifold mentioned in section II, which is a common situation in practical applications. In another word, the dataset only occupies limited area in the data space, and the "shape" of the manifold is not

extensively complex (i.e. there is no infinitely dense folding on the manifold).

Manifold M corresponds to a high dimensional geometry in \mathbb{R}^n , and each point p on M has n-dimensional coordinate in \mathbb{R}^n . In dimension reduction tasks, the initial shape of the data manifold M is especially important, because it determines the topological structure. The neighborhood relationship between any two points on M is judged according to the initial dataset. In the deforming process, if the neighborhood relationship between any two points keeps the same as that on the initial manifold, the topological structure of the manifold can be regarded as unchanged. Therefore, here the neighborhood of a point is determined according to the initial manifold's shape M(0).

The r-neighborhood of point p is defined as the set of points on M(0) whose Euclidean distance to p is less than r. The Euclidean distance is measured in the embedded space R^n , which is convenient to compute. For the convenience of later discussions, the r-neighborhood is defined as deleted neighborhood:

$$U_n^r \leq \{q | q, p \in M(0), 0 < dist(q, p) < r\}, \ r > 0$$
 (7)

where dist(q,p) is the Euclidean distance between q and p. Because smooth manifold is locally homeomorphic in \mathbb{R}^n , there exists r with sufficiently small value that makes the above definition reasonable. On the initial shape M(0), each point p has an r-neighborhood U_p^r , which is a patch on M(0). Preserving the neighborhood relationship is important for keeping the manifold's topological structure. It is a necessary condition for topology-preserving deformation that the neighborhood relationship for all the points on M are preserved in the deforming process.

IV. AN AUTONOMOUS DEFORMING FIELD WITH FLATTENING EFFECT

A data vector can be regard as a sample from the data manifold. In data analysis applications, data vectors are usually of high dimension, such as digital images of high resolution. The element number of the data vector is usually not consistent with the intrinsic dimension of the data manifold. The data manifold usually has a much lower intrinsic dimension (imagine a piece of paper is wadded into spitball, which is an embedding into the 3D space). In many dimension reduction methods, it is necessary to estimate the intrinsic dimension of the data manifold.

From the viewpoint of manifold deformation, nonlinear dimension reduction is geometrically equivalent to the flattening of the manifold in the embedded space R^n . In such flattening process, the original neighborhood relationship between manifold points should be preserved, while the non-neighbor points should separate as far as possible (Imagine again the process of flattening the wadded paper). Inspired by this geometrical analogy, an autonomous deforming field is proposed, which preserves the original neighborhood relationship between data points, while separates non-neighborhood points far away. The intrinsic dimension of the data manifold can also be revealed at the same time.

The following definition is f or the bounded manifold mentioned in section II. Suppose on the initial manifold M(0), a point p has a neighborhood U_p^r . q is one of p's neighbor point

on M(0) (i.e. $q \in U_p^r$), but w is not p's neighbor point. When t > 0, M deforms continuously. And the three points p, q, w also move in the embedded space (i.e. there coordinates are functions of t: p(t), q(t), w(t)).

In order to flattening the manifold in R^n , an autonomous deforming field is defined, which separates non-neighbor points while maintain the distance between neighbor points as the original. To maintain the distance between neighbor points, an "elastic" interaction is d efining between any two neighbor points p and q ($q \in U_p^r$):

$$K_1 \cdot \frac{\vec{p}(t) - \vec{q}(t)}{|\vec{p}(t) - \vec{q}(t)|} \cdot (|\vec{p}(0) - \vec{q}(0)| - |\vec{p}(t) - \vec{q}(t)|)$$
(8)

where K_1 is a constant and $K_1>0$. $\vec{p}(t)$ and $\vec{q}(t)$ are the coordinates (i.e. position vectors) of the two neighbor points at time t. $|\vec{p}(0) - \vec{q}(0)|$ is the initial Euclidean distance between p and q, while $|\vec{p}(t) - \vec{q}(t)|$ is the Euclidean distance between them at time t. By such definition, when the two neighbor points p and q get far away from each other, the vector of elastic interaction has the direction that lets p get closer to q. Otherwise, this vector has the direction that separates p from q. Therefore, the elastic interaction has the effect of keeping the original distance unchanged between neighbor points.

On the other hand, in order to make the non-neighbor points separate from each other, the repelling interaction is defined between two non-neighbor points p and w:

$$K_2 \cdot \frac{\vec{p}(t) - \vec{w}(t)}{|\vec{p}(t) - \vec{w}(t)|} \tag{9}$$

where K_2 is a constant and $K_2>0$. $\vec{p}(t)$ and $\vec{w}(t)$ are the coordinates of the two non-neighbor points at time t. The vector of repelling interaction has the direction that always separates p away from w.

The deforming vector in Equation (1) is then defined as the combination of the above two interactions:

$$\frac{d\vec{z}_p}{dt} = \vec{V}_e(t) + \vec{V}_r(t) \tag{10}$$

where

and

$$\overrightarrow{V}_{e}(t) =$$

$$\int_{U_{p}(t)} K_{1} \cdot \frac{\vec{p}(t) - \vec{q}(t)}{|\vec{p}(t) - \vec{q}(t)|} \cdot (|\vec{p}(0) - \vec{q}(0)| - |\vec{p}(t) - \vec{q}(t)|) \cdot dq$$
(11)

$$\overrightarrow{V_r}(t) = \int\limits_{M(t)-U_p(t)} K_2 \cdot \frac{\overrightarrow{p}(t) - \overrightarrow{w}(t)}{|\overrightarrow{p}(t) - \overrightarrow{w}(t)|} \cdot dw \qquad (12)$$

In Equation (11) and (12), M(t) is the manifold at time t, and $U_p(t)$ is the area constituted by p's neighbor points at time t. In the integral, dq and dw are the two infinitesimal volume elements on M(t), which containing q and w respectively. In Equation (11) the integral obtains the overall effect of keeping the original distance unchanged between p and its neighbor points. Similarly,

in Equation (12) the integral obtains the overall effect of separating p away from its non-neighbor points as far as possible.

V. COMPUTER SIMULATION EXPERIMENTS

For data manifolds in practical applications, there are usually groups of data points, but no analytical expressions. Therefore, it is suitable to use numerical computation to study the proposed model of deforming manifold. Numerical computation has been successfully used in many research areas [41-43]. In this paper, numerical simulation is implemented to trace the autonomous deforming process under the deforming field of Equation (10). The continuous manifold M is spatially discretized into a mesh of sample points in R^n . The deforming vector $\vec{v}(p,t)$ is calculated discretely on the mesh, by approximating the integral in Equation (11) and (12) with discrete summation. Temporal discretization is also implemented for simulating the deforming process. For a small time interval Δ , the manifold shape at $t+\Delta$ is determined by moving each mesh point according to the deforming vector on it. In the simulation, the two constants K1

and *K*2 in Equation (11) and (12) are 0.1 and 0.0002 respectively, with which stable and convergent simulation is achieved.

Simulation experiments have been carried out on a group of typical manifolds. The experimental results for a half circle as one-dimensional manifold embedded in R^2 are shown in Fig. 1 and Fig. 2. The radius of the half circle is 69, and the manifold is discretized into 129 sample points in the simulation. On the initial manifold, the neighborhood radius is set to 3.36. Fig. 1 demonstrates the deforming field defined by Equation (10) on the initial manifold (the half circle). It can be seen that the deforming vectors have a tendency of stretching the curve. Some intermediate results of the deforming process have been recorded in the simulation, which are shown in Fig. 2 as a demonstration of the deformation process. The arrow in Fig. 2 indicates the deformation sequence. Fig. 2 indicates that the initial curved manifold is flattened to a straight line under the autonomous deforming field.

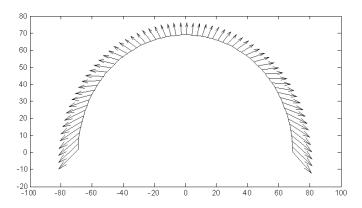


Fig. 1. The autonomous deforming field on the initial manifold of a half circle

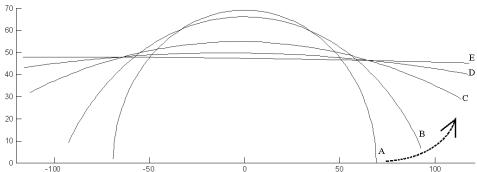


Fig. 2. The demonstration of deforming process of a half circle under the autonomous deforming field. (curve A is the initial manifold of a half circle; line E is the final deforming result; curve B, C, and D are three intermediate results in the deforming process)

Another simulation experiment is carried out for a manifold with more complex shape, as piral line on the plane. The parametric equations of the spiral line is:

$$x(t) = (t+10) \cdot cos(\pi t)$$

$$y(t) = (t+10) \cdot sin(\pi t)$$

$$t \in [-1.0,5.0]$$

The manifold is discretized into 600 sample points in the simulation. On the initial manifold, the neighborhood radius is

set to 1.2. Fig. 3 demonstrates the deforming field defined by Equation (10) on the initial manifold. It can be seen that the deforming vectors have a tendency of expanding outwards. Intermediate results of deforming have been recorded in the simulation, which is shown in Fig. 4 as a demonstration of the deformation process. It can be seen that the spiral is gradually unfolded, and then gradually flattened under the autonomous deforming field of Equation (10).

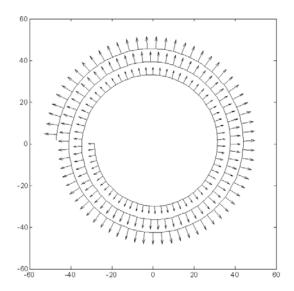
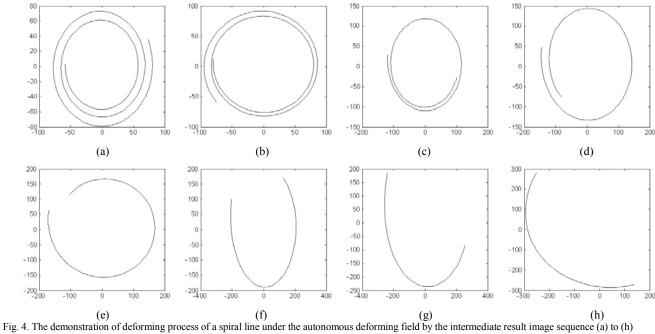


Fig. 3. The autonomous deforming field on the initial manifold of a spiral line



Simulation experiments have also been done for manifolds of higher dimension. The experimental results for the S-curve are shown in Fig. 5 to Fig. 8. The S-curve is a 2-D curved surface embedded in R^3 , whose transverse section is a curve of the shape "S". The S-curve is discretized into 360 sample points in the simulation, and its discrete mesh is shown in Fig. 5(a). Fig. 6 demonstrates the deforming field defined by Equation (10) on the initial manifold. Fig. 6(b) shows the top view of the initial deforming field. It is clear that the vector directions of the deforming field have the effect of stretching the curved surface. Intermediate results have been recorded in the simulation of deforming, which are shown in Fig. 7 and Fig. 8 as a demonstration of the deformation process. These intermediate results are shown in two different angles of view: top view (in Fig. 8) and common 3D perspective (in Fig. 7). The results shows that higher dimensional manifold can also be flattened by the proposed autonomous deforming field. Because flattening implies dimension reduction, the proposed autonomous

deformation mechanism has potential application in practical data analysis.

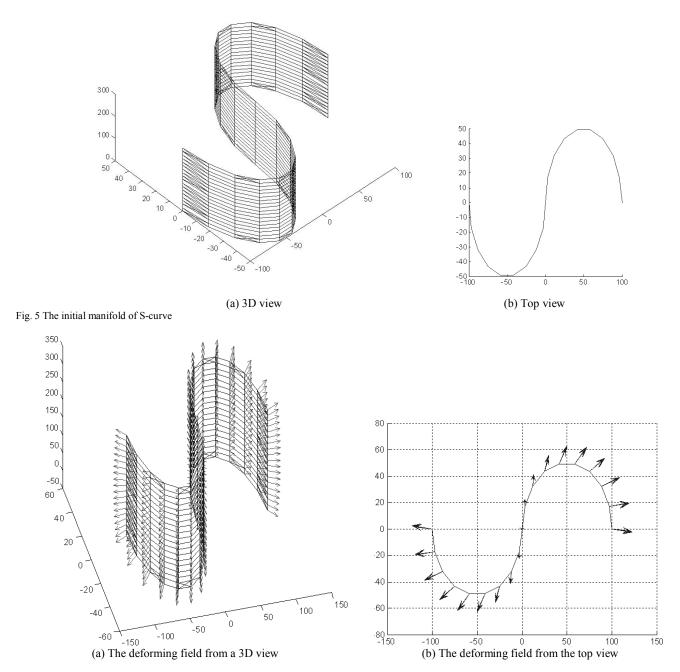


Fig. 6 The demonstration of the autonomous deforming field on the initial manifold of S-curve

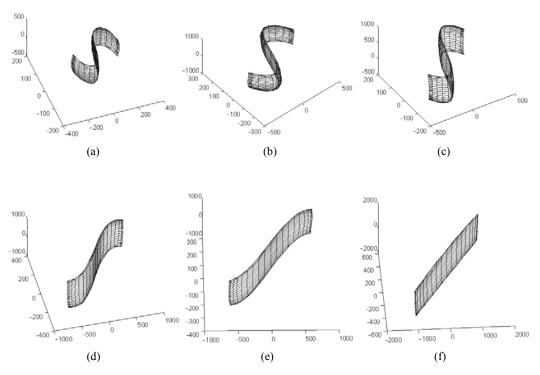


Fig. 7 The demonstration of S-curve deforming process (3D view) under the autonomous deforming field (the intermediate result sequence (a) to (f))

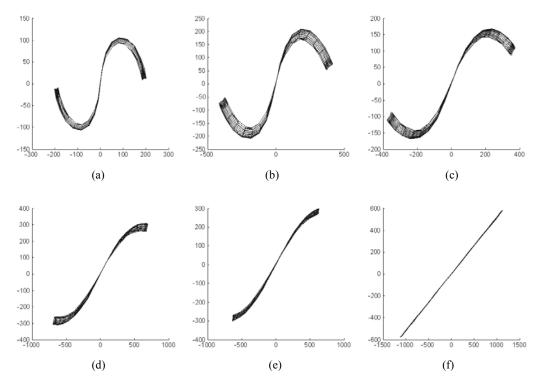


Fig. 8 The demonstration of S-curve deforming process (top view) under the autonomous deforming field (the intermediate result sequence (a) to (f))

VI. CONCLUSION

Traditional differential dynamics theory describes the movement of single points in the phase space, which can not directly represent the deformation of a whole manifold (i.e. the synchronously movement of a set of points under some topological constraints). To meet the practical requirement of quantitative description of manifold deformation, a model of deforming field is proposed, which implements the precise mathematical representation of the deforming process. Based on the deforming field, the differential and integral forms are presented to express the manifold deforming process, which provides a new starting point for further quantitative study of manifold deformation dynamics. Moreover, the autonomous deforming field is proposed as a model of manifold selfevolution. And a specific autonomous deforming field with flattening effect is defined, which is simulated by numerical computation on computer for some typical manifolds embedded in R^2 or R^3 . The simulation results prove the effectiveness of the deforming field proposed, and indicate its potential in practical data analysis tasks. Future study will be carried out on mathematical properties of the deformation derivative and integral. The intrinsic property of the autonomous deforming field will be studied. Further application of the deforming field in practical data analysis (i.e. dimension reduction, feature extraction, etc.) will also be investigated.

REFERENCES

- R. Mrugala, "Reports on Mathematical Physics", vol. 55, issue 1, 2005, pp. 149–150.
- [2] P. C. Schuster, R. L. Jaffe, "Quantum mechanics on manifolds embedded in Euclidean space", Annals of Physics, vol. 307, issue 1, 2003, pp. 132– 143
- [3] N. Cotfas, "Topological manifolds and vector bundles with applications to crystal physics", Journal of Geometry and Physics, vol. 10, issue 2, 1993, pp. 107–126.
- [4] Carlos Lopez, "High Dimensional and Riemannian Manifold Mediation an Application to EEG", International Journal of Psychophysiology, vol. 168, 2021, pp. S9–S10.
- [5] Xing Li, Jian Zhao, "An overview of particle-based numerical manifold method and its application to dynamic rock fracturing", Journal of Rock Mechanics and Geotechnical Engineering, vol. 11, issue 3, 2019, pp. 684– 700
- [6] Chafik Samir, Ines Adouani, "C1 interpolating Bezier path on Riemannian manifolds, with applications to 3D shape space", Applied Mathematics and Computation, vol. 348, 2019, pp. 371–384.
- [7] Qi Jiang, Fu-e Zhang, "Differential inequalities on Finsler manifolds and their geometric applications", Journal of Mathematical Analysis and Applications, vol. 474, issue 2, 2019, pp. 893–908.
- [8] Alice Le Brigant, Stephane Puechmorel, "Quantization and clustering on Riemannian manifolds with an application to air traffic analysis", Journal of Multivariate Analysis, vol. 173, 2019, pp. 685–703.
- [9] Guoqi Li, Pei Tang, Ziyang Meng, Changyun Wen, Jing Pei, Luping Shi, "Optimization on matrix manifold based on gradient information and its applications in network control", Physica A: Statistical Mechanics and its Applications, vol. 508, 2018, pp. 481–500.
- [10] Dongdong Xu, Aiqing Wu, Cong Li, "A linearly-independent higherorder extended numerical manifold method and its application to multiple crack growth simulation", Journal of Rock Mechanics and Geotechnical Engineering, vol. 11, issue 6, 2019, pp. 1256–1263.

- [11] Yi Wang, Peter W. Tse, Baoping Tang, Yi Qin, Lei Deng, Tao Huang, "Kurtogram manifold learning and its application to rolling bearing weak signal detection", Measurement, vol. 127, 2018, pp. 533–545.
- [12] Feng Liu, Changyi Yu, Yongtao Yang, "An edge-based smoothed numerical manifold method and its application to static, free and forced vibration analyses", Engineering Analysis with Boundary Elements, vol. 86, 2018, pp. 19–30.
- [13] Vasileios Zografos, Reiner Lenz, Michael Felsberg, "The Weibull manifold in low-level image processing: An application to automatic image focusing", Image and Vision Computing, vol. 31, issue 5, 2013, pp. 401–417
- [14] Soufiane Haddout, "A practical application of the geometrical theory on fibered manifolds to an autonomous bicycle motion in mechanical system with nonholonomic constraints", Journal of Geometry and Physics, vol. 123, 2018, pp. 495–506.
- [15] Hujun Yin, Weilin Huang, "Adaptive nonlinear manifolds and their applications to pattern recognition", Information Sciences, vol. 180, issue 14, 2010, pp. 2649–2662.
- [16] W. Hu, Q. Hu, Z. Wang and X. Gao, "Dynamic Point Cloud Denoising via Manifold-to-Manifold Distance", IEEE Transactions on Image Processing, vol. 30, pp. 6168–6183, 2021.
- [17] S. Huang, G. Cai, T. Wang and T. Ma, "Amplitude-Phase Information Measurement on Riemannian Manifold for Motor Imagery-Based BCI", IEEE Signal Processing Letters, vol. 28, pp. 1310–1314, 2021.
- [18] E. Vural and P. Frossard, "Discretization of Parametrizable Signal Manifolds", IEEE Transactions on Image Processing, vol. 20, no. 12, pp. 3621–3633, 2011.
- [19] J. Zhuang, H. Xiong, W. Wang and Z. Chen, "Application of Manifold Separation to Parametric Localization for Incoherently Distributed Sources", IEEE Transactions on Signal Processing, vol. 66, no. 11, pp. 2849–2860, 2018.
- [20] Q. He, Y. Liu, Q. Long and J. Wang, "Time-Frequency Manifold as a Signature for Machine Health Diagnosis", IEEE Transactions on Instrumentation and Measurement, vol. 61, no. 5, pp. 1218–1230, 2012.
- [21] Yunqian Ma, Yun Fu, Manifold Learning Theory and Applications, CRC Press, 2011.
- [22] Yangyang Li, "Curvature-aware manifold learning, Pattern Recognition", vol. 83, 2018, pp. 273–286.
- [23] Javier alvarez-Vizoso, Michael Kirby, Chris Peterson, "Manifold curvature learning from hypersurface integral invariants", Linear Algebra and its Applications, vol. 602, 2020, pp. 179–205.
- [24] Ronen Talmon, Hau-Tieng Wu, "Latent common manifold learning with alternating diffusion: Analysis and applications", Applied and Computational Harmonic Analysis, vol. 47, issue 3, 2019, pp. 848–892.
- [25] Babak Hosseini, Barbara Hammer, "Interpretable Discriminative Dimensionality Reduction and Feature Selection on the Manifold", Lecture Notes in Computer Science, v 11906 LNAI, p 310–326, 2020
- [26] Claudio Turchetti, Laura Falaschetti, "A manifold learning approach to dimensionality reduction for modeling data", Information Sciences, vol. 491, pp. 16–29, 2019.
- [27] Hajime Tasaki, Reiner Lenz, Jinhui Chao, "Dimension Estimation and Topological Manifold Learning", in Proceedings of the International Joint Conference on Neural Networks, v 2019–July, IJCNN 2019
- [28] Heyun Huang, Louis ten Bosch, Bert Cranen, Lou Boves, "Phone classification via manifold learning based dimensionality reduction algorithms", Speech Communication, vol. 76, 2016, pp. 28–41.
- [29] Hesam Omranpour, Saeed Shiry Ghidary, "Manifold based map representation for mobile robot using Euclidean data difference dimension reduction", Engineering Applications of Artificial Intelligence, vol. 45, 2015, pp. 234–245.
- [30] Kelum Gajamannage, Sachit Butail, Maurizio Porfiri, Erik M. Bollt, "Dimensionality reduction of collective motion by principal manifolds", Physica D: Nonlinear Phenomena, vol. 291, 2015, pp. 62–73.

- [31] J. B. Tenenbaum, V. de Silva, J. C. Langford, "A global geometric framework for no nlinear dimensionality reduction", Science, 2000, 290(5500), pp. 2319–2323...
- [32] Marcel Berger, Bernard Gostiaux, etc. Differential Geometry: Manifolds, Curves, and Surfaces, Springer, 1988.
- [33] John M. Lee, Introduction to Topological Manifolds, Springer, 2000.
- [34] James R. Munkres, Topology (2nd Edition), Pearson College Div, 2000.
- [35] M.A. Armstrong, Basic Topology, Springer, 1983.
- [36] Gerald Teschl, Ordinary Differential Equations and Dynamical Systems, American Mathematical Society, 2012.
- [37] Lawrence Perko, Differential Equations and Dynamical Systems (3rd Edition), Springer, 2006.
- [38] Yu Wang, Justin Solomon, "Intrinsic and extrinsic operators for shape analysis", Handbook of Numerical Analysis, Elsevier, Editors: Ron Kimmel, Xue-Cheng Tai, Volume 20, 2019, pp. 41–115.
- [39] Franki Dillen, Stefan Haesen, Miroslava Petrovic-Torgasev, Leopold Verstraelen, "An inequality between intrinsic and extrinsic scalar

- curvature invariants for codimension 2 embeddings", Journal of Geometry and Physics, vol. 52, issue 2, 2004, pp. 101–112.
- [40] Michiro Kondo, "On topologies defined by neighbourhood operators of approximation spaces", International Journal of Approximate Reasoning, vol. 137, 2021, pp. 137–145.
- [41] Yongtao Yang, Tao Chen, Wenan Wu, Hong Zheng, "Modelling the stability of a soil-rock-mixture slope based on the digital image technology and strength reduction numerical manifold method", Engineering Analysis with Boundary Elements, vol. 126, 2021, pp. 45– 54
- [42] Jiawei Liang, Defu Tong, Fei Tan, Yu-Yong Jiao, Chongwei Yan, "Two-Dimensional magnetotelluric modelling based on the numerical manifold method, Engineering Analysis with Boundary Elements", vol. 124, 2021, pp. 87–97.
- [43] Yuan Wang, Lingfeng Zhou, Di Feng, "An Improved numerical manifold method model for groundwater flow problems", Engineering Analysis with Boundary Elements, vol. 125, 2021, pp. 218–232.

Creative Commons Attribution License 4.0 (Attribution 4.0 International, CC BY 4.0)

This article is published under the terms of the Creative Commons Attribution License 4.0

https://creativecommons.org/licenses/by/4.0/deed.en_US